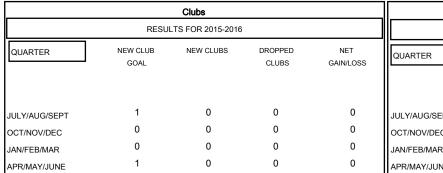


MONTHLY MEMBERSHIP PROGRESS REPORT

District 25 E

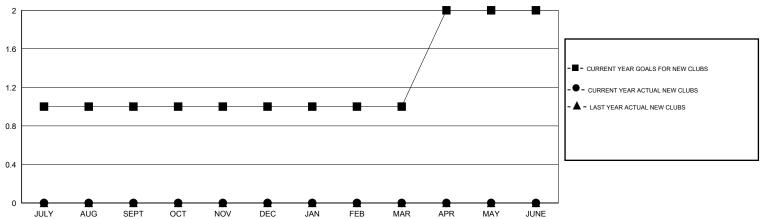
Results as of: 7/31/2015

GMT: THOMAS MATNEY LOCATION INDIANA GMT CA 1

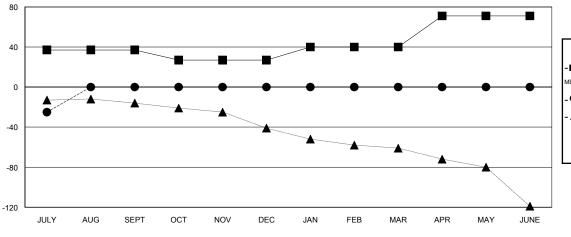


Members							
RESULTS FOR 2015-2016							
QUARTER	NEW MEMBER GOAL	CHARTER AND NEW MEMBERS ADDED	DROPPED MEMBERS	NET GAIN/LOSS			
JULY/AUG/SEPT	37	5	30	-25			
OCT/NOV/DEC JAN/FEB/MAR	-10 13	0 0	0	0 0			
APR/MAY/JUNE	31	0	0	0			

GOALS AND ACTUAL NEW CLUBS CUMULATIVE



GOALS AND ACTUAL MEMBERS CUMULATIVE



=	CURRENT YEAR GOALS FOR NEW
	CORRENT TEAR GOALS FOR NEW
MEMB	ERS

CURRENT YEAR ACTUAL MEMBERS

- ▲ - LAST YEAR ACTUAL MEMBERS

DROPPED CLUBS: 0	
DROPPED MEMBERS	
DECEASED	2
CLUB CANCELLED	0
OTHER	28
TOTAL	30

5 CLUBS OF 66 ADDED 1 OR MORE	GENDER DISTRIBUTION	
NEW MEMBERS	MALE	1,028 (64.90%)
	FEMALE	556 (35.10%)

CLICK HERE FOR HEALTH
ASSESSMENT DATA

FAMILY UNIT MEMBERS 562
HEAD OF HOUSEHOLD 273
NON-HEAD OF HOUSEHOLD 289